Media Farmasi

Jurnal Ilmu Farmasi

(Journal Of Pharmaceutical Science "Media Farmasi")

Vol. 6 No. 2 September 2007

Penetapan Kadar Logam Timbal (Pb) pada Tanaman Lidah Mertua (*Sanseviera trifasciata* Prain) dan Glodogan (*Polyalthia longifolia* (Sonn.)) Akibat Asap Kendaraan Bermotor Secara Spektrofotometri Serapan Atom Any Guntarti

Uji Aktivitas Reduksi Senyawa 7-Hidroksi-4-Metilkumarin Terhadap Ion Ferri Berdasarkan Serapan Kompleks Ferro-Fenantrolin Secara Spektrofotometri Ultraviolet-Visibel **Puspita Sari Yudi, Nurfina Aznam, Dwi Utami**

Assessment of Antibiotic Utilization on Pediatric Patients with Upper Respiratory Tract Infection at Public Health Centres, Gunung Kidul Period of January – June 2000 **D.A.Perwitasari, Akrom**

Peningkatan Kecepatan Disolusi Intrinsik Piroksikam Melalui Pembentukan Dispersi Padat dengan Polietilen Glikol 6000

M. Fardiyannoor, Iis Wahyuningsih, Tedjo Yuwono

Aktivitas Antimikroba Minyak Atsiri Daun Sirih Merah Piper crocatum Ruiz & Pay) Terhadap Staphylococcus aureus, Escherichia coli dan Candida albicans Serta Identifikasi Komponen Kimianya

Nanik Sulistyani, Hadi Sasongko, Muri Hertanti, Lina Mei Lana

Aktivitas Antiproliferatif Isolat Flavonoid Lamtoro (Leucaena glauca (L) Benth) Terhadap Sel HeLa Nurkhasanah

Pengaruh Perasan Buncis (Phaseolus vulgaris) Terhadap Penurunan Kolesterol Darah Tikus Wistar Sapto Yuliani

Pengaruh Pemberian Ekstrak Etanol Buah Naga Daging Putih (*Hylocereus undatus*) Terhadap Kadar Glukosa Darah Tikus Putih Jantan (*Rattus norvegicus* L.) Galur Wistar yang Diinduksi Aloksan **Vivi Sofia**

Media Farmasi

ISSN 1412-7946

Yogyakarta

Sept. 2007

ISSN: 1412-7946



DAFTAR ISI

Susunan Redaksi

Daftar Isi	
Penetapan Kadar Logam Timbal (Pb) pada Tanaman Lidah Mertua (<i>Sanseviera trifasciata</i> Prain) dan Glodogan (<i>Polyalthia longifolia</i> (Sonn.)) Akibat Asap Kendaraan Bermotor Secara Spektrofotometri Serapan Atom	1-10
Oleh : Any Guntarti	
Uji Aktivitas Reduksi Senyawa 7-Hidroksi-4-Metilkumarin Terhadap Ion Ferri Berdasarkan Serapan Kompleks Ferro-Fenantrolin Secara Spektrofotometri Ultraviolet-Visibel	11-16
Oleh : Puspita Sari Yudi, Nurfina Aznam, Dwi Utami	
Assesment of Antibiotic Utilization on Pediatric Patients with Upper Respiratory Tract Infection at Public Health Centres, Gunung Kidul Period of January – June 2000	17-21
Oleh : D.A.Perwitasari, Akrom	
Peningkatan Kecepatan Disolusi Intrinsik Piroksikam Melalui Pembentukan Dispersi Padat dengan Polietilen Glikol 6000	23-32
Oleh : M. Fardiyannoor, Iis Wahyuningsih, Tedjo Yuwono	
Aktivitas Antimikroba Minyak Atsiri Daun Sirih Merah Piper CrocatumRuiz & Pav) terhadap Staphylococcus aureus, Escherichia coli dan Candida albicans Serta Identifikasi Komponen Kimianya	33-39
Oleh : Nanik Sulistyani, Hadi Sasongko, Muri Hertanti, Lina Mei Lana	
Aktivitas Antiproliferatif Isolat Flavonoid Lamtoro (<i>Leucaena glauca</i> (L) Benth) Terhadap Sel HeLa	41-48
Oleh : Nurkhasanah	
Pengaruh Perasan Buncis (<i>Phaseolus vulgaris</i> Terhadap Penurunan Kolesterol Darah Tikus Wistar	49-58
Oleh : Sapto Yuliani	
Pengaruh Pemberian Ekstrak Etanol Buah Naga Daging Putih (<i>Hylocereus undatus</i>) Terhadap Kadar Glukosa Darah Tikus Putih Jantan (<i>Rattus norvegicus</i> L.) Galur Wistar yang Diinduksi Aloksan	59-66

Oleh : Vivi Sofia

ASSESMENT OF ANTIBIOTIC UTILIZATION ON PAEDIATRIC PATIENTS WITH UPPER RESPIRATORY TRACT INFECTION AT PUBLIC HEALTH CENTRES, GUNUNG KIDUL PERIOD OF JANUARY – JUNE 2007

D.A.Perwitasari, Akrom Pharmacy Faculty, Ahmad Dahlan University, Yogyakarta diahperwitasari2003@yahoo.com

Abstract

The study about the use of antibiotics on paediatric patients with upper respiratory tract infections (URTI) has been carried out at Public Health Centres (PHC), Gunung Kidul during January – June 2007. This research was aimed to know the use of antibiotics on paediatric patients and the antibiotics rationality, which held in Public Health Centres Gunung Kidul Yogyakarta. The study was a descriptive study with retrospective data collecting. We used all outpatient prescriptions of paediatric (2-12 years old) patients who diagnosed as URTI. The antibiotics rationality was analyzed based on the analysis of right indication, type of drug, patient, and dosage. We found 1008 perscription in paediatrics with URTI at four Public Health Centres at the rural area of Gunung Kidul. Amoxycillin was the most prescribed antibiotic in the URTI (mean = 41.8%). Common cold was the most URTI experienced by paediatric patients. The average of rationality among four PHC was 30.3%. The used of antibiotics in children with URTI in Gunung Kidul was high, but the rationality of the antibiotics used is still need to be evaluated, principally with the right indication of antibiotic

Key word : Antibiotic, Paediatric, Upper Respiratory Tract Iinfection, Public Health Centre.

Introduction

Respiratory infections are the main reason for antibiotic prescriptions in the paediatric population. According to the 1992 National Ambulatory Medical Care Survey (NAMCS) in the United States, acute otitis media (AOM) was the most common diagnosis for which antibiotics were prescribed (30%), followed by upper respiratory infection (URTI), pharyngitis and bronchitis (12%, 10% and 9%, respectively). In a study by Nyquist et al (1998), 44% of children diagnosed with the common cold and 46% of children diagnosed with URTI received antibiotics. A recently published Dutch study showed high (46%) rates of antibiotic prescribing for patients with respiratory diagnosis, especially in children 0-5years old.(Akkerman et al, 2004; Razon et al, 2005)

Inappropriate prescription of antibiotics can lead to the evolution of bacterial resistance, mainly by selective pressure, an increase in

adverse drug effects and an increased financial burden (Razon et al, 2005). The URTI was suffered by children in the developing country and in developed countries and it was still being the important health problem because of causing the death of the baby and pre-schoolers , that is approximately 1 from 4 deaths that happened. Each child it was estimated experienced 3-6 episodes of the URTI each year. The visit in the community health centre because of the acute respiratory tract infection reached 40% to 60%. From all over, the death that was caused by the acute respiratory tract included infection 20%-30% (Rasmaliah, 2004).

Although URTIs are mild, selflimited, and of short duration, they are a leading cause of acute morbidity and industrial and school absenteeism. Despite extensive research efforts, few successful treatments have been identified for URIs. Because of the viral cause of URIs, antibiotics are not an indicated treatment. Yet physicians continue to prescribe these drugs for apparently viral URIs. A recent study in the United States showed that 60% of cases of acute nasopharyngitis (commoncold) were treated with antibiotics (Mainous and Hueston, 1998).

Antibiotic resistance has become a global problem, with resistance among Streptococcus pneumoniae, among others, a major focus of concern. The association of antibiotic use and overuse with development of resistance and reversal of resistance patterns with decreased use has been previously demonstrated. Respiratory tract infections including otitis media are clearly the leading indication for outpatient antibiotic prescriptions. Numerous studies have shown that a substantial number of prescriptions for antibiotics are provided in cases in which antibiotic use has unproven benefit, such as for upper respiratory tract infections (URTIs), the common cold, bronchitis, and bronchiolitis (Gaur et al, 2005)

The aim of these study was knowing the use of antibiotics on URTI paediatric patients and the antibiotics rationality, which was held at Public Health Centres of Gunung Kidul Yogyakarta

Patients and Method

We performed a descriptive research. We used the prescriptions of paediatric patients with URTI which was recorded in the patients' medical record during January-June 2007. The inclusion criteria for patients were children with URTI, 2-12 years old, and diagnoses code was from J00 to J06 at Public Health Centres during January – June 2007. The use of antibiotics was analyzed, including the appropriate indication, type of drug, patient, and dosage. Other information was obtained from interview with the physician and official staffs of public health centres.

Data Analysis

Patients demographics'data will be presented as percentage number. The rationality of antibiotic use was including the right indication, right drug, right patient and right dosage, also in percentage number. The right indication, type of drug, patient and dosage were calculated by comparing those level of rationalities to the total number of patients. The percentage of antibiotics which were used in paediatric patients are calculated by comparing the number of patients using antibiotics to the total number of patients.

Result and Discussion

We took four Public Health Centres at the rural area of Gunung Kidul with 1008 URTI perscriptions in paediatrics. The distribution of prescription among four Public Health Centres (PHC) in male and female children was presented in figure 1. The prescription number at PHC 3 (n=448) was the highest number of prescription, because the location of the PHC 3 was near with the city area of Gunung Kidul, otherwise the other PHCs were located far from the city area. The percentage of male paediatric patients is higher than the female ones in PHC 1,3 and 4. This study was consistent with previous study, which was done by Huan et al (2005) in Taiwan.

The distribution of URTI diagnoses and antibiotics used at four Public health Centres in Gunung Kidul was presented in figure 2 and figure 3. Principally common cold was the most problem which was experienced by paediatrics. However the other diagnose of URTI got the second problem of URTI. This study has suggested that in primary care prescribing for specific URTI that are more likely to be caused by a viral infection has substantially low ("acute sore throat" (tonsillitis, pharyngitis). This has been associated with an increase in prescribing for non-specific upper respiratory tract infections and more recently increase in prescriptions for children with "common cold signs or symptoms". This high rate of prescribing for these non-specific diagnostic groups was responsible for the increase in total prescribing towards the end of the study. It is possible that general practitioners (GPs), in response to ever more guidelines suggesting reducing prescribing for specific upper respiratory tract diagnoses, have shifted their prescribing to diagnoses where there is less formal guidance. This is happening despite recent data suggesting that the great majority of children with non-specific 'upper respiratory tract infection symptoms have an underlying viral cause for their illness.

Amoxycillin was the most prescribed antibiotic in the URTI (mean = 41.8%). This study also consistent with previous study that amoxycillin and cephalosporine generations were the most prescribed antibiotics in URTI (Mainous and Hueston, 1998). Generally, the use of antibiotics in URTI was very high. The mechanisms driving high antibiotic prescribing rates among children who attend day care are complex. Previous study about the antibiotic seeking for URTI found that large proportions of parents believe antibiotics are useful for colds and cough. Parental knowledge about URTIs and antibiotics was the single most consistent predictor of both reported acute care seeking and the misconception that antibiotics would expedite return to day care for 3 specific symptoms (Friedman et al, 2003). Other possibility factors that influence the high antibiotic prescription were the physician behaviour in complying the guideline or following the countinuing education and revised practice guidelines.

The rationality of antibiotic used was presented in table 1. This study demonstrated the inappropriate use of antibiotics based on the right indication, right drug, right patient and right doses. Generally the right indication of antibiotic used was low, except in PHC 4 (100%). This result was supported by the fact that URTI were mostly caused by virus, so the antibiotic prescription should not be given to the patients. The highest rationality was occupied by PHC 4 (55%) and the lowest rationality was occupied by PHC 3 (11.8%), while the average of rationality was 30.3%. PHC 3, which has the most percentage of prescription, has the lowest percentage of rationality, however the PHC 4, with the lowest percentage of prescription has the highest rationality. Considering the location of the PHCs, PHC 4 was the most far location from the city area.

The results suggest a need for a change in physician prescribing behavior. Various interventions, including continuing medical education, practice guidelines, and use profiling, have been used with varying success. First, a guideline on appropriate prescribing for URIs may have use. Unfortunately, adherence to many clinical practice guidelines has been less than optimal.

buc 1					
Right	PHC 1 (%)	PHC 2 (%)	PHC 3 (%)	PHC 4 (%)	
Indication	32.4	31.0	24.6	100	
			11.8		
1 ationt	14.5	210	11.8		
DUSage	/14	31.0	11.2	55.0	
Rationality	23.9	21.0	11.2	55.0	

 Table 1. Rationality of antibiotic used at four Public Health Centres in Gunung Kidul, based on the right indication, drug, patient and dosage

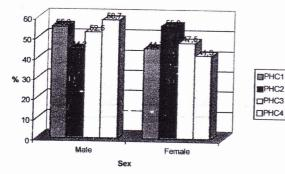


Figure 1. Distribution of male and female children prescription at four Public Health Centres in Gunung Kidul during January to June 2007.

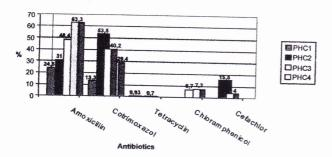


Figure 3. Distribution of antibiotics at four Public Health Centres in Gunung Kidul during January to June 2007.

This study has limitation. We used the retrospective data in patients medical record. Therefore, we can not analyze the appropriate diagnosis classification. The diagnosis could not be objectively evaluated, treatment

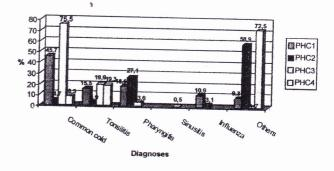


Figure 2. Distribution of URTI diagnoses at four Public Health Centres in Gunung Kidul during January to June 2007.

decisions were made based on the physician's belief in what the physician thought was wrong.

Conclusion

The study suggest that the used of antibiotics in children with URTI in Gunung Kidul was high, but the rationality of the antibiotics used is still need to be evaluated, principally with the right indication of antibiotics. Result of this study sould be confirmed by the prospective data to make sure that the diagnoses of URTI was appropriate

Acknowledgements

Special thanks to Fika, Linda, Retha and Eva who were contributed in doing the research and make a good results for the assessments. The author have no conflict of interest.

References

- Akkerman AE, van der Wouden JC, Kuyvenhoven MM., 2004, Antibiotic prescribing for respiratory tract infection in Dutch primary care in relation to patient age and clinical entities. J Antimicrob Chemother; 54: 116–21.
- Friedman J.F., Lee G.M, Kleinman K.P., Finkelstein J.A., 2003, Acute Care and Antibiotic Seeking for Upper Respiratory Tract Infections for Children in Day Care, Parental Knowledge and Day Care Center Policies, Arch Pediatr Adolesc Med.;157:369-374
- Gaur A.H, Hare M.E., Ronald I, 2005, Provider and Practice Characteristics Associated With Antibiotic Use in Children With Presumed Viral Respiratory Tract Infections, *Pediatrics*;115;635-641
- Huang N., Morlock L., Lee C-H., Chen L-S. Chou Y-J, 2005, Antibiotic Prescribing for Children With Nasopharyngitis (Common Colds), Upper Respiratory Infections, and Bronchitis Who Have

£,

Health-Professional Parents Pediatrics;116;826-832

- Mainous G., Hueston W.J., 1998, The Cost of Antibiotics in Treating Upper Respiratory Tract Infections in a Medicaid Population, Arch Fam Med.;7:45-49
- Nyquist A.C., Gonzales R., Steiner J.F, 1998, Antibiotic Prescribing for Children with Colds, Upper Respiratory Tract Infection, and Bronchitis. *JAMA*; 279: 875–7.
- Rasmaliah, 2004, Infeksi Saluran Pernafasan Akut dan Penaggulangannya, Fakultas Kesehatan Masyarakat Universitas Sumatera Utara, diakses 20 April 2007.
- Razon, Y., Ashkenazi S., Cohen A., Hering E., Amzel S., Babilsky H., Bahir A., Gazala E., Levy I., 2005, Effect of educational intervention on antibiotic prescription practices for upper respiratory infections in children: a multicentre study, J Antimicro Chemother; 56, 937–940