

PROCEEDING OF INTERNATIONAL CONFERENCE ON GREEN WORLD IN BUSINESS AND TECHNOLOGY



"Intellectual Property Right Based on

Green Social Dynamics, Business and Science-Tech"

29 March 2014 Yogyakarta, Indonesia

ISSN 2355-553X

Published by : Ahmad Dahlan University Kapas Street No.9, Semaki, Umbul Harjo Yogyakarta 55165

PROCEEDING OF INTERNATIONAL CONFERENCE ON GREEN WORLD IN BUSINESS AND TECHNOLOGY

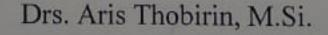
"Intellectual Property Right Based on Green Social Dynamics, Business and Science-TechIntellectual Property Right Based on Green Social Dynamics, Business and Science-Tech"

Author and Speaker

Assoc. Prof. Dr. Zulkifli Mohamed Udin Assoc. Prof. Pharkphoom Panichayupa- karanant, Ph.D Anwarudin Hisyam, M.Sc., Ph.D. Armin A. Fullante, Ph.D.

Reviewer

Dr. Abdul Fadlil, M.T. Anton Yudhana, S.T., M.T., Ph.D. Dr. Rusydi Umar, M.T. Dr. Hj. Dwi Suhartanti, M.Si.



Publisher

Ahmad Dahlan University Jln. Kapas No. 9 Semaki, Yogyakarta 55166 Tel. 0274-563515, Fax. 0274-564604

i

Honorary Chairman

Rector of Ahmad Dahlan University Dean of Faculty of Industrial Technology Dean of the faculty of mathematics and science Chief of Center of Intellectual Property Rights

Streering Committe

Dr. H. Kasiyarno, M.Hum., Dr. H. Muchlas, M.T., Drs. Safar Nasir, M.Si., Dr. Abdul Fadlil, M.T., Prof. Drs. Sarbiran, M.Ed., Ph.D., Drs. Aris Thobirin, M.Si., Kartika Firdausy, S.T., M.T., Ida Puspita, M.A.Res.

Organizing Committee

Dr. Hj. Dwi Suhartanti, M.Si.(Chairman) Sri Winiarti, S.T., M.Cs. (Vice Chairman)

Iwan Tri Riyadi Yanto, S.Si, M.IT., Endah Sulistiawati, S.T., M.T.,
Nuraini Fatmiyati, Sang Atmaja Edy Kusuma, S.Pd.I., Fradika Indrawan,
S.T., Sukirno, Akhid Muhtadhy, S.TP., Agung Budiantoro, S.Si, M.Si.,
Siti Jamilatun, M.T., Intan Rawit Sapanti, S.Pd., Danang Ari Wibawa,
S.Pd., Dessy Kamila Sari, S.S., Hani Hartaya, Ruslinah, S.Pd., Alif
Alfatiha, S.Ip., Herman Yuliansyah, M.Eng., Ika Arfiani, S.T., Fadlan
Nugroho, Nur Syahid, Ir. Tri Budiyanto, M.T., Heri Setiawan, S.Si.,
M.Si., Utik Bidayati, S.E., MM., Ali Tarmuji, S.T., M.Cs., Sulasmini,
Wening Tri Jayanti, Sri Murni Subekti, Surajiyo, Adil Pandriyo, Joni

iii

Table of Contents

Plenary Speaker

Intellectual Property Right Roles in Green Business and Technology
Zulkifli Mohamed Udin
Standardization and Preparation of Active Constituent Rich Herbal Extracts
Pharkphoom Panichayupakaranant
Rare Earth Elements: Impact on Green Technology
Anwaruddin Hisyam
Green Enviromental Education
Armin A. Fullante

Economic

Health

Science

Effect of Ethanol Eextract Flower (Chrysanthemum cinerariaefolium Trev) on
Mortality Mosquito Larvae of Aedes Albopictus (Skuse)
Trianik Widyaningrum, Eka LusianaC-1
Natural Products-Based as an Alternative Approach on Acne Treatment
Yulisna Hawarya, Irfan Yunianto
The Comparison of Antibacterial Activity of Kefirr Cow's Milk and Kefirr
Goat's Milk Againt Escherichia Coli
Muhammad Iqbal, Dwi SuhartantiC-17
Analysis of pH on Various Herbal Lipsticks
Yuningsih, Irfan Yunianto C-24
The Comparison of Antibacterial Activity of Kefir Cow's Milk and Kefir
Goat's Milk Against Salmonella Thypusa
Mei Fajar Nugroho, Dwi Suhartanti
Effects of Carica Papaya (Caricaceae) Fruit Juice on the Histopathological
Image of Mice (Mus Musculus) Testis Strain Swiss Exposed to Cigarette
Smoke
Novi Febrianti, Annisa Ika Putri AriyanaC-37
A Hybrid Particle Swarm Optimization Steepest Descent Direction
Iwan Tri Riyadi Yanto C-43
Analysis of Tree Vegetation Degree in Boyong River Riparian Area,
Yogyakarta as a Biology Learning Resource
Trikinasih Handayani, Lusi TranwinartiC-52

Antioxidant Activity of Chloroform and Methanol Extract of Piper spp. Leaves Ambar Pratiwi, L. Hartanto Nugroho, Yekti Asih Purwestri C-59

Kinetics Evaluation on Oleic Acid Ethyl Ester Synthesis Using Lipase From Rice Bran (Oryza sativa) and Germinated Jatropha Seeds (Jatropha curcas. L)

Technology

Image Processing Application for Detecting the Ripeness of Watermelon Based on Features of the Rind Texture

M	1.	Vorman	Sa	lim,	Murinto		
---	----	--------	----	------	---------	--	--

Automata Language Theory Learning Media at Push Down Automata Material Based on Multimedia

M Khairul Ridho Dhilon, Wahyu Pujiyono......D-49

Conceptual Model of Consumers' Intention to Participate in Cellphone Take Back Program
Siti Mahsanah BudijatI, Subagyo, M. Arif Wibisono, Nur Aini Masruroh D-60
Utilization of Heat Loss by Flue Gas in Using Solid Fuel Furnace to Increase Heat Efficiency
Martomo Setyawan
The Use of Plug-In As Implementation To Visualize 3D Graphics On the Web (A Study On X3D And WebGL) Mursid W. Hananto
The Effect of Condenser Heat Transfer Area to the Condensed Liqud Smoke
Volume as the Result of Coconut Shell Pyrolysis Siti Jamilatun, NurkholisD-91
Location Based Service Application Design for Mobile Promotion SME's Product and the Nearest Bank Service Information Merlinda Wibowo, Herman YuliansyahD-98
SI/TI Strategic Plan Model Designing in Homestay Venezia Nur Cholis Habib, Risa Aditia Wijaya, Sri Handayaningsih D-107
Designing Room Access Control Information System Ika ArfianiD-117
The Use of Multimedia Aplication for Diagnosing Human Skin Deaseas Sri Winiarti, Reni AndriyaniD-122
B2C (Business To Consumer) E-Paymet Model for Online Shop's Customers Arfiani Nur Khusna
Clustering The Number of Passengers of Trans Jogja Bus for Evaluation Lisna ZahrotunD-141

Utilization of Heat Loss by Flue Gas in Using Solid Fuel Furnace to Increase Heat Efficiency

Martomo Setvawan¹

1). Program Studi Teknik Kimia Universitas Ahmad Dahlan Jl. Prof. Dr. Soepomo, SH Yogyakarta 55164 telp (0274) 379418/381523 email : martomo_setyawan@yahoo.com

Abstract Commercial solid fuel furnace efficiency was too low, the biggest cause of heat loss was heat loss carrying out by the flue gas. The aim of this research was to increase heat efficiency by utilization the flue gas as a preheater the solid fuel.

This research was done with burning 100 grams of wood charcoal by different initial temperature and observed flue gas temperature change in the isolated chamber every 5 minutes. To know utilization of flue gas, put water in the kettle in the isolated chamber and flue gas would heating the water, observed water temperature change, and this experiment was repeated with uninsulated chamber. To know overall heat efficiency was done by burning simultaneously 200 grams wood charcoal that divided each 100 grams with variation of initial temperature, and water was heated in the isolated chamber.

The result show that the higher initial temperature cause faster burning rate until 6th minutes. Using insulation yielded increase heat efficiency amount of 20% with aluminum insulation and 44% with asbestos insulation. Utilization flue gas to heating fuel stock before burning increase heat efficiency amount of 27,8% with isolated furnace.

Keyword : heat loss, flue gas, solid fuel, furnace, increase heat efficiency

1. Introduction

The alternative fuels to replace petroleum fuel were biomass, natural gas, biogas and biofuel. The choice the kind of alternative fuel depend on the typically using. Biomass was an interest kind of fuel that used at the industry and at home, because biomass was rapidly renewable and easy to find its resources.

Using biomass as an alternative fuel usually change the biomass to be a charcoal. This transformation was to increase burning efficiency and to reduce the gas emissions. Charcoal can be made from many kind of biomass. One of the source of biomass is waste from wood industry. Developing biomass charcoal is a strategic step to reduce wood wastes and to supply energy demand.

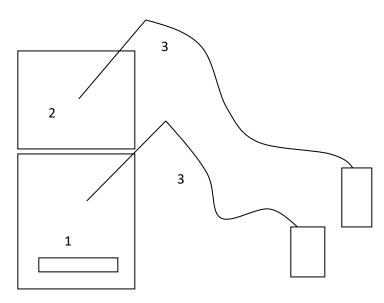
The problems using charcoal as a fuel at the home were difficult to initial burn, it hard to arrange velocity burning, it hard to stop the burning immediately, and low heat efficiency.

Issues investigated in this study is limited to the effect of temperature on the initial burning velocity, and utilization of heat lost by flue gas convection to increase temperature of the fuel stockpile and to increase the heat efficiency. Another influential variables such as the size of a solid fuel, speed of combustion air and the amount of fuel burning made constant.

The heat loss from the furnace is huge by any calculation of the Energy Efficiency Guide for Industry in Asia - www.energyefficiencyasia.org. Most heat is lost from the furnace flue gas of most dominant at 57, 29% of the heat produced by fuel. Heat efficiency will be increased by taking heat from flue gas to heating the fuel stockpile until near the combustion temperature.

2. Methods

Materials were used in this research were wood charcoal and paraffin, Wood charcoal was purchased randomly from the market. The main equipment was a commercial furnace that bought on the market. To compare it's efficiency, One of these furnace run at the genuine and the one modified by put the isolation, these isolation was functioned as stockpile fuel inventory, these equipment was placed above the furnace and flown the flue gas through this equipment to take the heat into the stockpile fuel and . These equipment shown below



- 1. Solid Furnace
- 2. Stockpile place
- 3. Thermocouple

Fig 1. Furnace with stockpile place

3. Procedures

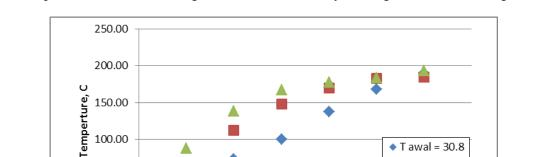
This experiment was start by measured burning temperature of wood charcoal. 100 grams of wood charcoal were burned at the furnace with fire from 5 grams paraffin as a fuel starter. The furnace temperature was observed, note the temperature that wood charcoal begin burned.

To calculate increasing heat efficiency with heat isolation, first 100 grams of wood charcoal were burned at the furnace without isolation, put a kettle with 1000 grams of water above the furnace to take heat, measured initial water temperature and increasing water temperature each five minutes until the top temperature curve reached. Repeat this procedure with two kind of isolation, first aluminum and the second with asbestos isolation.

To compare heat efficiency between combustion without initial heating of charcoal and with initial heating by using flue gas, first 200 grams of wood charcoal were burned at the 2 sections simultaneously, each section 100 gram without initial heating of charcoal. Put 100 grams wood charcoal into the furnace, burn it with 5 grams paraffin, put the kettle with 1000 grams water, measure initial water temperature and measured increasing water temperature each 5 minutes, if the top of water temperature was reached, put 100 grams charcoal remain into the furnace and measured increasing water temperature until the top temperature reached. Repeat procedure above with initial heating.

4. Result and Discussion

4.1. Influence initial temperature Burning



Initial temperature of charcoal was give effect to the velocity burning, as shown at the figure below

Fig 2. Burning Velocity as function of initial temperature

3

4 time, minute T awal = 45

🔺 T awal = 75

6

7

5

Figure 2 shows that the higher initial temperature make burning velocity faster at the first six minutes, after this time burning velocity became equal because the temperature was equal.

2

4.2 Increasing Efficiency by Heat Isolation

50.00

0.00

0

1

Comparison data temperature furnace function time burning between non isolation furnace, isolation by aluminum and asbestos isolation, shown in the graphic below

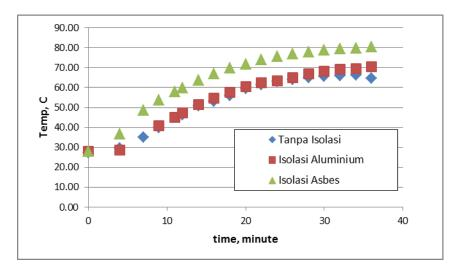


Fig 3. Comparison temperature water

Figure 3 shows that using isolation can make higher temperature of water in the same time burning, it is mean using isolation can increase the heat efficiency. Asbestos isolation was the better isolation than aluminum isolation.

Velocity of heat release from burned fuel can be calculated from this data by formula

 $q = U.A(T - T_{water}) = m.cp (T1-T2)$

The result of calculation can be shown as graphic below

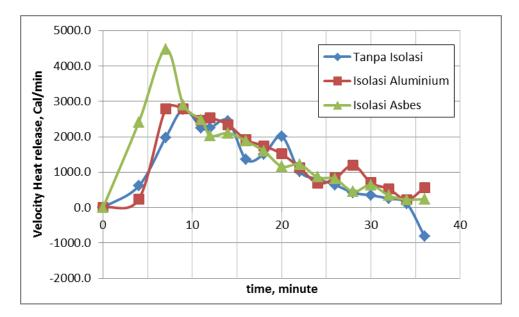


Fig.4. Velocity heat release function of time burning

Figure 4 shows that using asbestos isolation increase absorption of heat by water. It is mean that using isolation can increase heat efficiency. If total heat was calculated as long as 36 minutes, it can be compared as the table below

Table 1. Comparison of heat absorbed

	Heat absorbed in 36 minutes, calorie			
	No	Aluminum	Asbestos	
	Isolation	Isolation	Isolation	
Heat	40887.51	49066.67	58887.29	
Percentage	100%	120%	144%	

4.3 Utilization of flue gas

Flue gas was resulting by fuel combustion after used to heat the water, it can be used to heat the stockpile fuel, to increase its initial temperature

Comparison data temperature of water function time burning between burning without initial heating and with initial heating in two section burning, shown in the graphic below

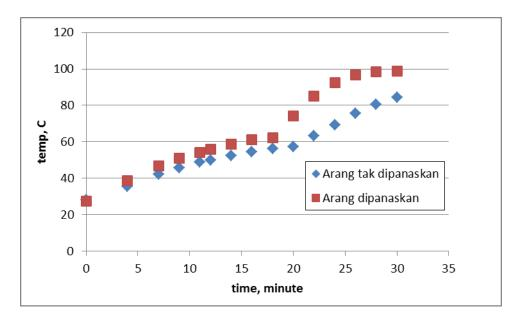


Fig 5. Comparison temperature water in the two sections burning

Figure 3 shows that using isolation can make higher temperature of water in the same time burning, it is mean using isolation can increase the heat efficiency. Asbestos isolation was the better isolation than aluminum isolation.

Velocity of heat release from burned fuel can be calculated from this data by formula

$$q = U.A(T - T_{water}) = m.cp (T1-T2)$$

The result of calculation can be shown as graphic below

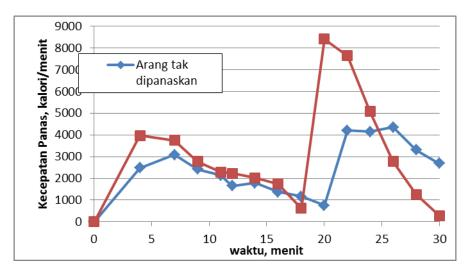


Fig.6. Velocity heat release function of time burning

Figure 4 shows that using heat loss to heating the stockpile of charcoal before burning at the simultaneously burning will increase the heat absorbing, and the heat efficiency will increase 27,8 %

more than unheated stockpile as shown at the table 2 below.

Table 2. Heat absorbed at the simulateously burning						
	Heat absorbed in 30 minutes, calorie					
	Unheated stockpile	Heated stockpile				
heat	77556	99107				
percentage	100%	127,8%				

Table 2. Heat absorbed at the simultaneously burning

5. Conclusion

- 1. Temperature of charcoal had influence to its burning velocity, Increased temperature will increasing burning velocity at the first six minutes burning.
- 2. Increasing Utilization of heat burning can be done by flowing the flue gas around the kettle and prevent heat loss by insulation. Aluminum insulation can improve 20% and asbestos insulation can improve 44% of heat absorption.
- 3. using heat loss to heating the stockpile of charcoal before burning at the simultaneously burning will increase the heat absorbing, and the heat efficiency will increase 27,8 % more than unheated stockpile

References

Cheremisnoff PN, 1992, Waste Incineration Handbook, Butterworth-Heinemann, Oxford.

Demirbas, A, 2007, Combustion of Biomass, Energy Sources, Part A,

- Kurtubi, 2004 , *Indonesia : Net Oil Importer*, Center for Petroleum and Energy Economics Sudies (CPEES), Jakarta
- Levenspiel, O., 1999, Chemical Reaction Engineering, John Wiley and sons, New York
- Perry, R.H., and Green, D.W., 1999, Perry's Chemical Engineers' Handbook, McGrawHill, NewYork
- ShafizadehF,1982,Chemistry of Pyrolysis and Combustion of Wood, in *Proceedings: 1981 International Conference on Residential Solid Fuels– Environmental Impacts and Solutions*, Cooper JA, Malek Deds, Oregon Graduate Center, Beverton: 746-771.
- Smith, J.M., 1981, Chemical Engineering Kinetics, McGrawHill, Tokyo
- Martomo, S., 2008, *Pengaruh Luas permukaan Briket Arang terhadapProses Pembakaran*, Laporan Penelitian, Universitas Ahmad Dahlan, Yogyakarta
- Martomo, S., 2009, *Pengaruh kecepatan udara terhadap prosespembakaran bahan bakar padat,* Laporan Penelitian, Universitas Ahmad Dahlan, Yogyakarta
- Munir,S., 2004, Prospek Teknologi Pemanfaatan Biomas sebagai Sumber Energi Terbarukan Melalui Pengembangan Sistem Pembakaran Dua atau Lebih Tipe Bahan Bakar Padat Konvensional yang Berbeda secara Bersamaan(Co-Firing System),PuslitbangTeknologi Mineral dan Batubara.